

When you're ready to restore the shape of your breasts, see unrivaled safety¹, see state-of-the-art design and see the highest rated breast implant brand in the U.S.*

see the shape you want and the peace-of-mind you need

SEE ONE-OF-A-KIND EXPANDERS


Our tissue expanders are designed to offer predictable expansion with your comfort in mind.

SEE AN UNRIVALED SAFETY PROFILE AND CLINICAL RESULTS¹

Our silicone breast implants are clinically shown to have low complication rates through a robust 10-year clinical study and are designed to perform better.^{2,3}

SEE THE HIGHEST RATED BREAST IMPLANTS IN THE U.S.*

Loved by women for their natural look and feel.



After finding out I had cancer and needed to have my breasts removed, I was scared of the future. I didn't know my reconstruction options until my surgeon explained the procedure and results.

I'm so glad I got Sientra implants: they look better than my natural breasts used to look. I love and accept myself when I look in the mirror; I look so natural and real, both with clothes and without. Having breasts after battling breast cancer has helped my mental and emotional health, and I can feel like myself: confident, happy and proud of where I have been.

My implants look and feel like my own breasts. After only 3 months of my mastectomy with immediate reconstruction, I rarely ever think I don't have breasts. I am very comfortable and free to enjoy my normal life without worrying about them or feeling insecure.

I am amazed by how well I have healed and how quickly I have become accustomed to my Sientras. Retaining my old breast shape has helped my self-esteem and intimacy.

- SARAI

Actual Sientra Reconstruction Patient

breast surgery guide

two-step reconstruction

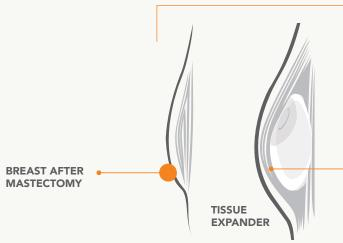
During the two-step reconstruction method, a temporary breast tissue expander is used to form a new breast pocket which will eventually hold the long-term breast implant.



expansion

Sterile saline is injected through the expander port to slowly stretch the skin creating a pocket for the breast implant.





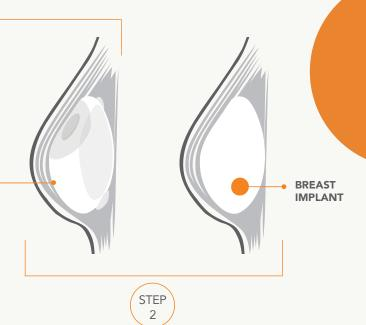
WHAT IS BREAST RECONSTRUCTION?

Breast reconstruction is a surgical procedure that restores the shape and appearance of a breast. You may consider breast reconstruction following a mastectomy or a lumpectomy.

The most common approach is implant-based reconstruction which uses a breast implant to rebuild breast shape. Breast reconstruction can either be performed in a one-step procedure, often referred to as direct-to-implant, where the implant is inserted at the time of your mastectomy. Or, more commonly, the reconstruction takes place in two steps.

implantation

Once the pocket is formed (typically within 2 - 6 months following surgery) the tissue expander is removed and replaced with a long-term breast implant.⁵





Soft, flexible design allows for gentle and more comfortable expansion

Dermaspan ONE FOR ALL

implant options

round shape



Following a mastectomy, a temporary tissue expander is used to create a new pocket for the long-term breast implant.

Our family of breast tissue expanders are uniquely designed for improved comfort, control, and peace-of-mind.

expander options




teardrop shape



The profile of the teardrop shape has a more gentle contour above the nipple and more fullness in the lower portion of the breast

OVER 90
TEARDROP
SHAPED IMPLANT
OPTIONS AND
TWO PROJECTION
LEVELS





OUR SILICONE BREAST IMPLANTS ARE CLINICALLY SHOWN TO HAVE low complication rates³



CAPSULAR CONTRACTURE

A tightening/hardening of the scar tissue around the implant



IMPLANT RUPTURE

A hole or tear in the shell of the implant

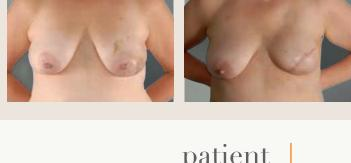


REOPERATION

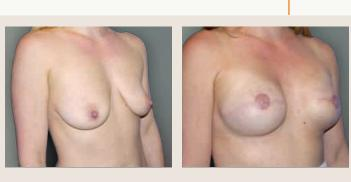
Any additional surgery performed to the breast after the first breast implantation

and afters patient one

see the before









With an abundance of sizes, textures and shapes, Sientra's selection of implants are carefully designed to deliver your desired shape.

AlloX2® Mid-Height tissue expander exchanged for Sientra teardrop shaped implant, oval base, high projection



Photos courtesy of Dr. Troy Pittman, MD, FACS

Sientra tissue expanders exchanged for Sientra teardrop shaped implants, round base, high projection





Photos courtesy of Dr. Gary Donath, MD, FACS

Sientra tissue expanders exchanged for Sientra smooth round implants, moderate projection





Photos courtesy of Dr. Gary Donath, MD, FACS

see the industry's most comprehensive ANTINASO MANUAL 20-year warranty

BECAUSE WE BELIEVE IN THE SAFETY AND PERFORMANCE OF OUR IMPLANTS, WE CAN OFFER THE INDUSTRY'S BEST WARRANTY

Our Sientra 20-year warranty Product Replacement and Limited Warranty Program provides the most comprehensive protection, longest length of coverage, most financial assistance, and least amount of warranty restrictions in the industry.

At no cost to you or your patients.

Covers all primary augmentation and reconstruction surgeries.

For qualifying patients with late forming seroma, Sientra will cover the cost of complete testing, based on current best practices, for Breast Implant Associated-Anaplastic Large Cell Lymphoma (BIA-ALCL)

LIFETIME FREE implant replacement for rupture

20 YEAR Up to \$5,000 for uncovered fees and costs

due to implant rupture

20 YEAR FREE implant replacement for complications

of capsular contracture

(Baker Grade III/IV), late forming seroma,

and double capsule

Up to \$2,000 for uncovered fees and costs 2 YEAR

due to capsular contracture

(Baker Grade III/IV), late forming seroma,

and double capsule

VISIT WWW.SIENTRA.COM FOR MORE INFORMATION



REFERENCES

I.Stevens WG, Calobrace MB, Alizadeh A, Zeidler KR, Harrington JL, d'Incelli RC. Ten-year core study data for Sientra's Food and Drug Administration - approved round and shaped breast implants with cohesive silicone gel. Plast Reconstr Surg. 2018;141(4S):75-19S. 2. Kinney BM, Jeffers LLC, Ratliff GE, Carlisle DA. Silicone gel breast implants: science and testing. Plast Reconstr Surg. 2014;134(1S):475-56S. 3. Calobrace MB, Schwartz MR, Zeidler KR, Pittman TA, Cohen R, Stevens WG. Long-term safety of textured and smooth breast implants. Aesth Surg. 2017;1-11.(4S):75-19S. 4. https://www.plasticsurgery.org/documents/News/Statistics/2019astic-surgery-statistics-full-report-2018.pdf. 5. https://www.breastcancer.org/treatment/surgery/reconstruction/types/implants/ what-to-expect.

IMPORTANT SAFETY INFORMATION

Sientra's Silicone Gel Breast Implants are indicated for breast augmentation in women at least 22 years old and for breast reconstruction. Breast augmentation includes primary breast augmentation to increase the breast size, as rell as revision surgery to correct or improve the result of primary breast augmentation surgery. Breast reconstruc tion includes primary reconstruction to replace breast tissue that has been removed due to cancer or trauma or that has failed to develop properly due to a severe breast abnormality. Breast reconstruction also includes revision surgery to correct or improve the results of a primary breast reconstruction surgery. Breast implant surgery is contraindicated in women with active infection anywhere in their bodies, with existing cancer or pre-cancer of their breast who have not received adequate treatment for those conditions and, who are prepared in or nursing. Key complications include capsular contracture, implant removal, rupture and reoperation. For more detailed information about the risks and benefits of Sientra breast implants, please visit sientra.com/resources or call Sientra at 888.708.0808. Sientra breast implants with high-strength cohesive silicone gel are only available through board-certified or board-eligible plastic surgeons. Sientra[®], AlloX[®], Dermaspan[™], and Sientra Platinum20™ are trademarks of Sientra, Inc. @2202 Sientra, Inc. All rights reserved.